Data Sheet



T4/T7 Series NEMA 4X, 7/9 Temperature Switches

FEATURES

- Precision SPDT or DPDT snap-acting micro switch operation
- Single setpoint adjustable from 0-100% of range
- Fixed or limited adjustable deadband
- Internal set point locking screw (T4)
- Direct or remote reading thermal systems
- Choice of temperature ranges (from -40°F to 750°F)
- Explosion proof enclosure provides uncompromising protection
- Wide selection of switch elements

TYPICAL USES

- Offshore oil rigs
- Chemical and petrochemical plants
- Pulp and paper mills
- Power plants
- Steel mills
- Water and sewage treatment plants
- Pumps, compressors and turbines
- Boilers and burners
- Degreasers and evaporators
- Recovery systems
- Reverse osmosis systems and filters
- Food processing
- Ground support equipment
- Hydraulic and lubrication systems
- Heating and air conditioning
- Marine equipment
- Specialized OEM equipment



T4 NEMA 4XDirect Mount Temperature Switch

T7 NEMA 7 & 9, Remote Mount Temperature Switch (shown with optional XBX ½" male bushing)





KEY BENEFITS

- Highly reliable
- Designed for use in wide range of applications
- Easily configurable to meet your application requirements
- Hermetically sealed micro switches offer improved reliability and safety (UL Class I Div II approval)

PERFORMANCE SPECIFICATIONS

Set Repeatability ±1% of span (Accuracy): Switch Type: SPDT or 2 SPDT acting as DPDT Setpoint: Single setpoint - factory set or field adjustable Deadband: Fixed or limited adjustable deadband **Enclosure Ratings:** T4-NEMA 4X, IP66 T7-NEMA 7 & 9, IP66 **Enclosure Material:** Watertight: epoxy coated aluminum Explosion: epoxy coated aluminum, 316 SS (OPT.) Pressure Direct Mount: 1/2 NPT Male Remote Mount: N/A- (OPT.) 1/2 NPT male bushing (XBX) Connection Size: Electrical 34 NPT Female Termination:

Stem lengths from 23/4" to 24"

Capillary lengths from 5' to 25' (5 ft. increments)

Approvals: Watertight: UL, CSA, CE

Explosion: T7 series - UL, CSA, ATEX, IECEx, CE, UKCA





CLASS I DIV 1 GROUPS B, C, & D CLASS II DIV 1 GROUPS E, F, & G



Sira 02ATEX1391X CSAE 21UKEX1056X CSA

IECEX CSA 14.0077X

II 2GD Ex d IIC T6 Gb Ex tb IIIC T85°C Db Ta = -20°C to 60°C

WETTED COMPONENTS

Direct Mount	Remote Mount
½ NPT: 316 SS	Bulb, capillary: 316 SS
Bulb: 316 SS	Spiral armor: 302 SS

Direct Mount:

Remote Mount:

Data Sheet



T4/T7 Series NEMA 4X, 7/9 Temperature Switches

ORDERING CODE	Example:	T4	20	T05	027	XNH	75/205F
Enclosure							
T4 - Watertight enclosure meets NEMA 3, 4, 4X, 13 and IP66	requirements	T4					
T7 - Explosion-proof enclosure NEMA 3, 4, 7 & 9, IP66	- roquii orriorito						
Switch Elements, UL/CSA Listed (1 SPDT)							
20 - Narrow deadband ac, 15A, 125/250 Vac			20				
21 - Ammonia service, 5A, 125/250 Vac							
22 - Hermetically sealed, narrow deadband, 5A, 125/250 Vac							
23 - Heavy duty ac, 22A, 125/250 Vac							
24 - General purpose, 15A, 125/250/480 Vac							
25 - Heavy duty dc, 10A, 125 Vac or dc, 1/8 HP, 125 Vac or d	lo.						
26 - Sealed environment proof, 15A, 125/250 Vac	U .						
27 - High temerature 300°F, 15A, 125/250 Vac							
28 - Manual reset trip on increasing, 15A, 125/250 Vac							
29 - Manual reset trip on decreasing, 15A, 125/250 Vac							
31 - Low level (gold) contacts, 15A, 125 Vac	2501/ 54 001/						
32 - Hermetically sealed switch, general purpose, 11A, 125/2	250 Vac 5A, 30 Vac						
42 - Hermetically sealed switch, gold contacts, 1A, 125 Vac							
50 - Variable dead band, 15A, 125/250 Vac							
UL/CSA Listed Dual (2 SPDT acting as DPDT)							
61 - Dual narrow deadband, 15A, 125/250 Vac							
62 - Dual sealed environment proof, 15A, 125/250 Vac							
63 - Dual high temp. 300°F, 15A, 125/250 Vac							
64 - Dual general purpose, 15A, 125/250/480 Vac, ½A, 125 \	/dc, ¼A, 250 Vdc						
65 - Dual ammonia service, 5A, 125/250 Vac							
67 - Dual hermetically sealed switch, narrow dead band, 5A							
68 - Dual hermetically sealed switch, general purpose, 11A, 1	25/250 Vac, 5A, 30 Vdc						
70 - Dual low level gold contacts, 1A, 125/250 Vac							
71 - Dual hermetically sealed switch gold contacts, 1A, 125/	250 Vac						
Thermal System Selection							
Direct Mount							
TS - Rigid							
Remote Mount							
T05 - 5'				T05			
T10 - 10'							
T15 - 15'							
T20 - 20′							
T25 - 25'							
Bulb Length Selection							
Direct Mount Length							
"S" Dimension Thermowell "U" Dimens	ion (ordered separatel	y)					
027 - 2¾" NA					027		
040 - 4" 2½"							
060 - 6" 4½"							
090 - 9" 7½"							
120 - 12" 10½"							
Remote Mount Bulb Length (Consult factory for custom	or longer stem length	s)					
030 - 3" 2½"							
Options (If choosing an option(s) must include an "X") (for	r more options, see tab	le 1 on page 3)			X	
NH - Tagging SS						NH	
Temperature Ranges (for all ranges, see table 2 on page	e 3)						
75/205°F							75/205F

Data Sheet



T4/T7 Series NEMA 4X, 7/9 Temperature Switches

TABLE 1 - OPTIONS						
Code	Description	T4	Т7	Notes		
ВХ	½ Male NPT bushing	•	•	Remote mount only - seals capillary to thermowell		
СН	Chained cover	•	•			
CN	ATEX Directive 94/9 EC		•			
FP	Fungus proof	•	•			
FS	Factory adjusted setpoint	•	•			
JK	Left conduit connection	•		Standard on T7. N/A with DPDT element on T4		
JL	¾" to ½" reducing bushing	•	•	Conduit reducing bushing		
JM	Metric electrical conduit connection M20 x 1.5	•	•			
LE	6 foot leads on the micro switch	•	•			
NH	Tagging SS	•	•			
NN	Paper tag	•	•			
PJ	Pilot light 24 VDC	•				
PK	Pilot lights	•				
PM	34" sealed conduit connection with 16" lead wires	•	•			
RN	Range scale	•	•			
TM	2" pipe mounting bracket	•	•			
YW	316L SS Housing		•			
C4	Certified cal chart	•	•			
C8	CSA approved		•	Standard on 400 Series		
К3	Terminal blocks		•	Terminal blocks standard with 700 dual switches		

TABLE 2 - STANDARD TEMPERATURE RANGE SELECTION (For dual switch elements multiply by 1.6)

(i of dual division elements mattery by 1.0)							
Nomina	l Range	Maximum Temperature	Approximate Deadband Switch Element in °F				
°F	°C	°F ⁽²⁾	20, 26, 27	21, 24, 37	50	22	32, 42
-40 to 60	-40 to 16	400	1.0-2.0	3.0-8.0	1.5-5.5	1.4-6.0	8.0-16.0
0 to 100	-20 to 40	400	1.5-3.0	5.0-12.0	2.2-8.5	1.5-7.5	9.0-20.0
75 to 205	20 to 95	400	1.5-3.5	8.0-16.0	2.5-12.0	2.0-9.0	10.0-24.0
150 to 260	65 to 125	400	1.5-3.0	5.0-12.0	2.2-8.5	2.0-9.0	10.0-24.0
235 to 375	110 to 190	500	1.5-3.5	5.0-12.0	2.5-8.5	2.0-9.0	10.0-24.0
350 to 525 ⁽¹⁾	175 to 275	700	2.0-4.5	8.0-16.0	3.2-12.0	2.5-10.0	15.0-34.0
500 to 750 ⁽²⁾	260 to 400	900	4.0-8.0	16.0-30.0	7.2-24.0	5.0-23.0	30.0-50.0

NOTES: (1) NA with 2¾" or 4" direct mount bulb length (2) Available with remote mount systems only

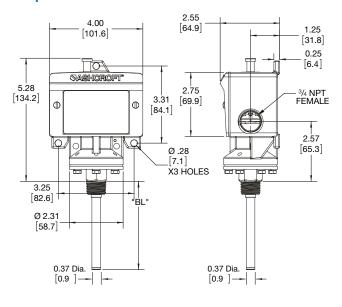


T4/T7 Series NEMA 4X, 7/9 Temperature Switches

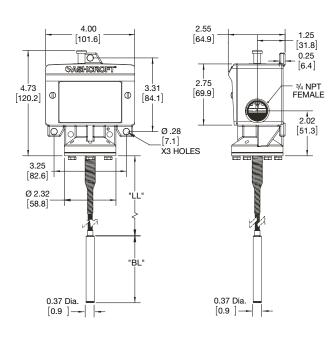
DIMENSIONS in [] are millimeters

For reference only, consult Ashcroft for specific dimensional drawings

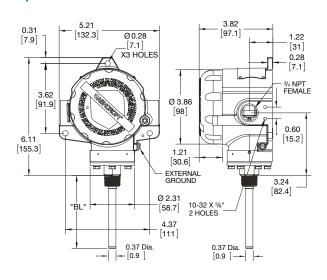
T4 Watertight enclosure Temperature switch - direct mount



T4 Watertight enclosure Temperature switch - remote mount



T7 Explosion proof enclosure Temperature switch - direct mount



T7 Explosion proof enclosure Temperature switch - remote mount

