

# FS-500 Series – Low Cost Units for Threaded Plastic Piping

Flow Rate Settings: 0.25 GPM to 5.0 GPM

Port Size: 3/4" NPT

**Primary Construction Material:** Polypropylene

**Setting Type:** Fixed

The FS-500 offers low cost flow monitoring with a variety of switch actuation points and low pressure drop. All wetted parts are polypropylene or stainless steel, making this switch ideal for a wide range of chemical and temperature requirements. The materials are also NSF or FDA approved for potable water treatment applications including chlorinators, purifiers and heaters. The FS-500 is ideal for equipment cooling including welders, lasers, etc. A J-box version with a 5 amp relay is also available for direct control of higher electrical loads, such as chlorinator pumps.

### Specifications

NATIONAL BRIDGE CONTRACTOR OF THE STREET		
Wetted Materials* Housing, Bonnet, Shuttle, Shuttle Cap	Polypropylene, Hydrolytically Stable	
O-Ring	Viton® or Buna N	
Spring	316 Stainless Steel	
Retaining Clip	PH 15-7 Mo Stainless Steel	
Operating Pressure, Maximum	100 PSIG (6.9 bar) @ +70°F (21°C)	
	50 PSIG (3.4 bar) @ +180°F (82°C)	
	40 PSIG (2.8 bar) @ + 212°F (100°C)	
Operating Temperature, Maximum	0° to 212°F (100°C)	
Set Point Accuracy	± 20%	
Set Point Differential	± 20% Maximum	
Switch**	SPST, N.O. Pilot Duty 20 VA, 120-240 VAC or VDC	
J-Box with 5A Relay	100 \/40 F0/00 II-	
Coil Contacts SPDT	120 VAC 50/60 Hz 5A – 240 VAC Res	
	5A - 240 VAC Res 1/3 HP - 120 VAC	
	5A – 28 VDC Res	
Inlet/Outlet Ports	3/4" Female NPT	
Electric Termination	<u> </u>	
Pilot	No. 22 AWG, 24" Zip Cord Lead Wires	
J-Box	6´ PVC Cable	

Materials of Construction are available for FDA or NSF Compliance.

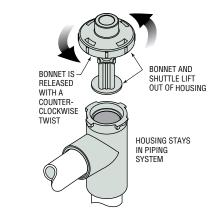
### How To Order – Standard Models

Specify Part Number based on switch actuation set point. Set points other than those listed are available as special order; contact GEMS with your requirements. Normally closed switch logic units available as special orders.

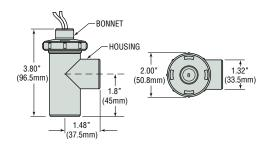
Switch Actuation Set Point	Part Numbers	
GPM	Pilot Duty	J-Box w/5A Relay
0.25	170231 🗲	175901
0.50	170232 🗲	175902
1.00	170233 🗲	_
2.00	175117	_
2.50	170234 🗲	_
5.00	170235 🗲	_

Note: Use of 100 micron filtration is recommended.

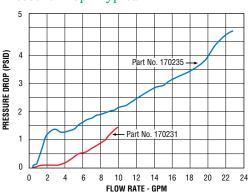




#### **Dimensions**



## Pressure Drop - Typical



Tests conducted with units in vertical position (lead wires up) with water at +70°F (21°C).

<sup>\*\*</sup> See "Electrical Data" on Page X-5 for more information.